





GAZEBO COLLECTION create a backyard escape







A relaxing *escape* can be as close as your backyard.

Feel stress melt away... in any way you choose. Whether it's putting your feet up and immersing yourself in a good book or having family and neighbors over for a casual dinner, there's no place like home for recuperating after a long day or work week. And really, where else would you rather be than right where you live — yet a world apart?



NEW!

Introducing Solid Stain finishes for your favorite gazebos!









wood gazebos

Beauty and durability. Naturally.

We know what you want: a gazebo that will be useful and attractive for years to come. All of our lumber is #1 grade or better southern yellow pine. Although the wood is already pressure treated for longevity, we encourage you to add our Sherwin-Williams Super Deck Sealer to extend the life of your gazebo and enhance its appearance.



10' x 10' Deluxe Wood with Pewter Gray Metal Roof and Spindle













vinyl gazebos

High Style and Low Maintenance

Our deluxe vinyl gazebos are built with a wood structure that is made of pressure-treated lumber and then covered with vinyl. Composite decking is used for the flooring. The ceilings have a vinyl soffit covering. We settle for nothing less than a top-quality, maintenance-free gazebo that is both elegant and durable. Neither should you.


10' x 10' Deluxe Vinyl Roof: Green Metal With Benches & Cupola
















features Eoptions

Some are merely beautiful (gingerbread trim), others functional (corner braces)—most are both. But all of the features and options shown here enhance your gazebo and raise it to the level of the truly special. Isn't that what you want?





Wood Benches (5 sections)



Swings



Double Roof







Gingerbread Trim

Corner Brace

Vinyl Benches





Tables

Screens

value gazebos

When your budget is smaller but your dreams aren't, turn to our Value Gazebo collection. Made from the same top-quality materials, these gazebos are every bit as durable and elegant as those with a few more options. So time spent here is just as special as in our higher priced models.











quality & craftsmanship

It's pretty simple. We won't compromise.

Not in materials. Not in workmanship.

Every gazebo is made by hand, one at a time, by dedicated, experienced builders who don't take shortcuts. When artisans do their jobs that way, it shows in the final product. Come and see for yourself what passionate master craftsmen can accomplish. And prepare to be amazed.

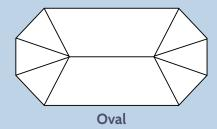


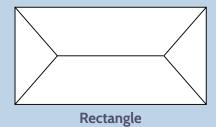


build your gazebo

Step One: Choose your size and shape.







Step Two: Choose your style.



Deluxe Vinyl



Value Vinyl

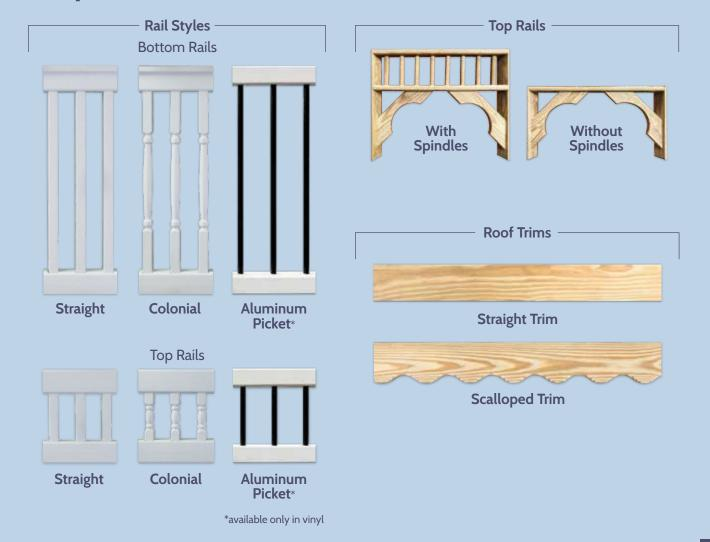


Deluxe Wood



Value Wood

Step Three: Choose your trim options.



build your gazebo

Step Four: Choose your finish and colors.



Solid Stain Colors

Shagbark	Belvedere Tan	Buckthorn	Summerhouse Beige	Sand Castle	Lodge Brown	Blue Spruce
Pineneedle	Woodsmoke Gray	Acadia Blue	Meadowbrook	Gray Birch	Juniper Blue	Sequoia
Rock Rose	Pepperidge	Salem Red	Smoke Tree	Cape Cod Red	Spicewood	Black Alder

SHERWIN WILLIAMS.

We offer standard paint and stain options for wood gazebos, plus the new Super-Deck® Semi-Transparent Waterborne Solid Stain. The solid stain gives a beautiful, semi-transparent wood finish with excellent durability and value, and is available in many colour choices. Visit www.sherwin-williams.com for information and see your local Sherwin Williams store for accurate color selection assistance.

Wet Clay

Flagstone	River Birch	Caribou	King's Canyon	Driftwood	Ember	Desert Wood
Cabin Brown	Cedar	Woodbriar	Orchard	Shade Tree	Palmetto	Tobacco
Cottonwood	Cypress Moss	Woodland	Cheyenne Red	Ranchero Red	Russet Brown	Pine Cone
Almond Tree	Yosemite Gold	Monterey Tan	Greenbriar	Chesapeake	Antique Gray	Brick
Canyon	Charcoal	Espresso	Fawn	Forest Dew	Hudson Gray	Leather
Lichen	Mallard Green	Mercury	Mission Brown	Misty Mauve	Mushroom	River Rock
Sahara	Shagbark Brown	Shale	Stone	Traditional Mahogany	Traditional Stone Hedge	Wave Crest

build your gazebo

Step Five: Choose your roof style.





Step Six: Choose your roof material.

Asphalt Shingles



Harvard Slate



Aged Redwood



Driftwood



Earthtone Cedar



Dual Grey



Weatherwood




Dual Black



Dual Brown



Charcoal Grey



Vintage Green



Metal Standard Colors





